


Flyback Transformer For Linear Technology LT8584



- Developed for Linear Technology LT8584 Isolated Monolithic Active Cell Balancer
- Designed to operate at 140 kHz
- Rated for 7-12 Watts
- 1500 Vrms, one minute isolation between primary and secondary

Core material Ferrite

Terminations RoHS tin-silver-copper over tin over nickel over phos bronze. Other terminations available at additional cost.

Weight 3.9 - 4.2 g

Ambient temperature -40°C to +85°C

Maximum part temperature +85°C (ambient + temp rise)

Storage temperature Component: -40°C to +85°C.

Tape and reel packaging: -40°C to +80°C

Resistance to soldering heat Max three 40 second reflows at +260°C, parts cooled to room temperature between cycles

Moisture Sensitivity Level (MSL) 1 (unlimited floor life at <30°C / 85% relative humidity)

Failures in Time (FIT) / Mean Time Between Failures (MTBF)

38 per billion hours / 26,315,789 hours, calculated per Telcordia SR-332 Packaging 200 per 13" reel Plastic tape: 32 mm wide, 0.5 mm thick, 24 mm pocket spacing, 11.2 mm pocket depth

PCB washing Tested to MIL-STD-202 Method 215 plus an additional aqueous wash. See Doc787 PCB Washing.pdf.

Part	Input voltage	Inductance at 0 A ²	Inductance at Ipk ³	DCR max	x (Ohms) ⁴	Leakage inductance	Turns ratio ⁶	Ipk ³	Output voltage
number ¹	(V)	±10% (µH)	min (μH)	pri	sec	max (μH)⁵	pri : sec	(A)	(V)
NA6252-AL_	2-8	4.0	3.6	0.010	0.053	0.075	1:1.33	7.0	9-36
NA5920-AL_	2-8	4.0	3.2	0.013	5.15	0.050	1:24	7.0	100 - 400

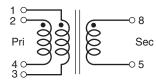
1. When ordering, please specify packaging code:

NA6252-ALD

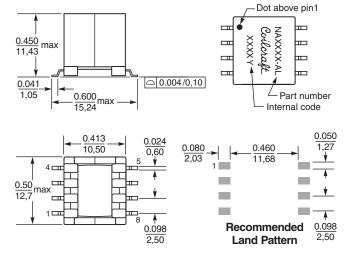
Packaging: D = 13" machine-ready reel. EIA-481 embossed plastic tape (200 parts per full reel).

- **B** = Less than full reel. In tape, but not machine ready. To have a leader and trailer added (\$25 charge), use code letter D instead.
- 2. Inductance is for the primary, measured at 150 kHz, 0.1 Vrms, 0 Adc.
- 3. Ipk is peak primary current drawn at minimum input voltage.
- 4. DCR for the primary is measured with windings connected in parallel.
- 5. Leakage inductance is for the primary, measured with secondary pins
- 6. Turns ratio is with the primary windings connected in parallel.
- 7. Electrical specifications at 25°C.

Refer to Doc 362 "Soldering Surface Mount Components" before soldering.



Primary windings to be connected in parallel on PC board



Dimensions are in inches



US +1-847-639-6400 sales@coilcraft.com UK +44-1236-730595 sales@coilcraft-europe.com Taiwan +886-2-2264 3646 sales@coilcraft.com.tw **China** +86-21-6218 8074 sales@coilcraft.com.cn Singapore + 65-6484 8412 sales@coilcraft.com.sg

This product may not be used in medical or high risk applications without prior Coilcraft approval Specification subject to change without notice.

Please check web site for latest information.