


Common Mode Chokes – PFD3215





- Miniature surface mount component, only 3.2 × 2.3 mm footprint and 1.5 mm tall
- Ideal for use in both power line and signal line applications
- Common- and differential-mode filtering in a single device
- Up to 490 MHz differential mode cutoff frequency

Core material Ferrite

Environmental RoHS compliant, halogen free

Weight 18 - 28 mg

Terminations Silver-palladium-platinum-glass frit.

Ambient temperature -40°C to +85°C with Irms current

Maximum Part temperature +125°C (ambient + temp rise)

Winding to winding isolation 250 Vrms, one minute

Storage temperature Component: -40°C to +125°C.

Tape and reel packaging: -40°C to +80°C

Resistance to soldering heat Max three 40 second reflows at +260°C, parts cooled to room temperature between cycles

Moisture Sensitivity Level (MSL) 1 (unlimited floor life at <30°C / 85% relative humidity)

Packaging 2000/7" reel; 7500/13" reel Plastic tape: 12 mm wide, 0.23 mm thick, 4 mm pocket spacing, 1.65 mm pocket depth

PCB washing Tested to MIL-STD-202 Method 215 plus an additional aqueous wash. See Doc787_PCB_Washing.pdf.

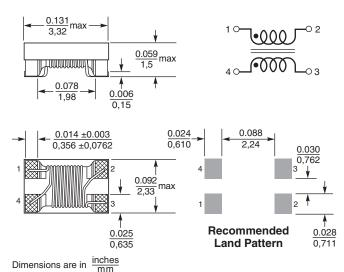
	Common Mode peak impedance	Cutoff frequency ²	Inductance (µH) ³		DCR max ⁴	Isolation ⁵	Irms ⁶
Partnumber ¹	˙ (kOhms)	(MHz) ´	min	nom	(Ohms)	(Vrms)	(A)
PFD3215-391ME_	1.02 @ 700 MHz	490	0.31	0.39	0.070	250	0.98
PFD3215-102ME_	2.46 @ 420 MHz	240	0.80	1.0	0.123	250	0.85
PFD3215-182ME_	4.24 @ 270 MHz	310	1.4	1.8	0.250	250	0.60
PFD3215-222ME_	5.05 @ 220 MHz	300	1.7	2.2	0.265	250	0.57
PFD3215-332ME_	6.51 @ 230 MHz	260	2.6	3.3	0.360	250	0.55
PFD3215-472ME_	9.42 @ 180 MHz	190	3.7	4.7	0.450	250	0.51
PFD3215-682ME_	13.06 @ 170 MHz	190	5.4	6.8	0.630	250	0.40
PFD3215-103ME_	17.94 @ 130 MHz	170	8.0	10	1.25	250	0.27

1. When ordering, please specify packaging code:

PFD3215-103MEC

- Packaging: C = 7" machine-ready reel. EIA-481 embossed plastic tape (2000 parts per full reel). Quantities less than full reel available: in tape (not machine ready) or with leader and trailer (\$25 charge).
 - **B** = Less than full reel. In an effort to simplify our part numbering system, Coilcraft is eliminating the need for multiple packaging codes. When ordering, simply change the last letter of your part number from B to C.
 - D = 13" machine-ready reel. EIA-481 embossed plastic tape. Factory order only, not stocked (7500 parts per full reel).
- 2 Frequency at which the differential mode attenuation equals 3 dB
- 3 Inductance shown for each winding, measured at 100 kHz, 0.1 Vrms, 0 Adc on an Agilent/HP 4284A LCR meter or equivalent.
- 4 DCR is for each winding.
- 5 Interwinding isolation (hipot) tested for one minute.
- Current that causes a 40°C temperature rise from 25°C ambient. This information is for reference only and does not represent absolute maxi-
- 7. Electrical specifications at 25°C.

Refer to Doc 362 "Soldering Surface Mount Components" before soldering.





US +1-847-639-6400 sales@coilcraft.com UK +44-1236-730595 sales@coilcraft-europe.com Taiwan +886-2-2264 3646 sales@coilcraft.com.tw **China** +86-21-6218 8074 sales@coilcraft.com.cn Singapore + 65-6484 8412 sales@coilcraft.com.sg Document 982C-1 Revised 03/25/22

© Coilcraft Inc. 2022

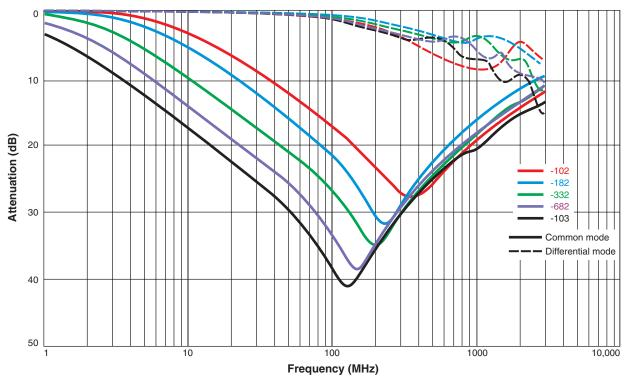
This product may not be used in medical or high risk applications without prior Coilcraft approval. Specification subject to change without notice.
Please check web site for latest information.



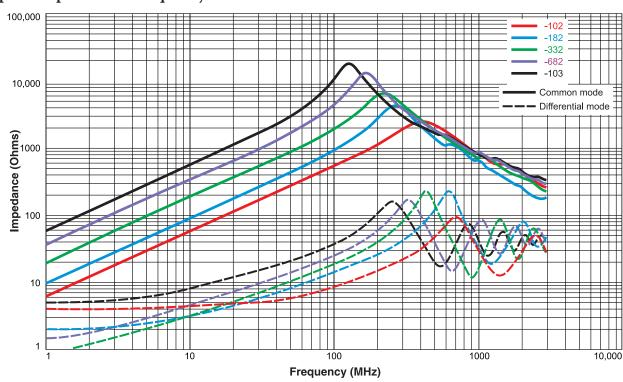
Common Mode Chokes – PFD3215 Series

Typical Attenuation (Ref: 50 Ohms)





Typical Impedance vs Frequency





US +1-847-639-6400 sales@coilcraft.com
UK +44-1236-730595 sales@coilcraft-europe.com
Taiwan +886-2-2264 3646 sales@coilcraft.com.tw
China +86-21-6218 8074 sales@coilcraft.com.cn
Singapore + 65-6484 8412 sales@coilcraft.com.sg

Document 982C-2 Revised 03/25/22

© Coilcraft Inc. 2022
This product may not be used in medical or high risk applications without prior Coilcraft approval. Specification subject to change without notice. Please check web site for latest information.