


## Flyback Transformer For STMicroelectronics STEVAL-ILL055V1



- Developed for STMicroelectronics STEVAL-ILL055V1 offline LED drive
- Input voltage: 185 264 Vac
- 1500 Vrms, one minute isolation from the primary and aux windings to the secondary winding

Core material Ferrite

Terminations RoHS tin-silver over tin over nickel over phos bronze. Weight  $6.2~\mathrm{g}$ 

Ambient temperature -40°C to +85°C

Maximum part temperature +125°C (ambient + temp rise)

Storage temperature Component: -40°C to +125°C.

Tape and reel packaging: -40°C to +80°C

**Resistance to soldering heat** Max three 40 second reflows at +260°C, parts cooled to room temperature between cycles

Moisture Sensitivity Level (MSL) 1 (unlimited floor life at <30°C / 85% relative humidity)

Failures in Time (FIT) / Mean Time Between Failures (MTBF)

38 per billion hours / 26,315,789 hours, calculated per Telcordia SR-332

Packaging 175 per 13" reel Plastic tape: 32 mm wide, 0.5 mm thick, 28 mm pocket spacing, 12.93 mm pocket depth

PCB washing Tested to MIL-STD-202 Method 215 plus an additional aqueous wash. See Doc787\_PCB\_Washing.pdf.

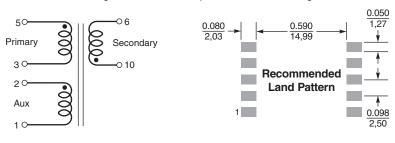
Part	Power	Inductance at 0 A <sup>2</sup>	DCR max (Ohms) <sup>3</sup>			Leakage inductance <sup>4</sup>	Turns ratio		
number <sup>1</sup>	(W)	±10% (mH)	pri	sec	aux	max (µH)	pri : sec	pri : aux	Output <sup>5</sup>
PA6284-AL_	11	1.40	3.03	0.085	0.57	25	1:0.136	1:0.144	12 – 18 V, 0.64 A

1. When ordering, please specify packaging code:

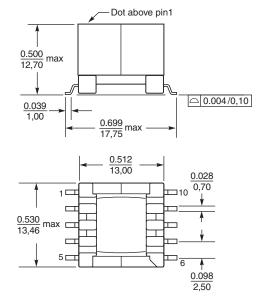
## PA6284-ALD

- Packaging: D = 13" machine-ready reel. EIA-481 embossed plastic tape (175 parts per full reel). Quantities less than full reel available: in tape (not machine ready) or with leader and trailer (\$25 charge).
  - B = Less than full reel. In an effort to simplify our part numbering system, Coilcraft is eliminating the need for multiple packaging codes. When ordering, simply change the last letter of your part number from B to D.
- 2. Inductance measured at 100 kHz, 1.0 Vrms, 0 Adc.
- 3. DCR for the secondary is with windings connected in parallel.
- 4. Leakage inductance is for the primary and is measured with the secondary shorted.
- 5. Output is of the secondary winding. Aux winding output is 20 V, 10 mA.
- 6. Electrical specifications at 25°C.

Refer to Doc 362 "Soldering Surface Mount Components" before soldering.



Dimensions are in  $\frac{\text{inches}}{\text{mm}}$ 





US +1-847-639-6400 sales@coilcraft.com
UK +44-1236-730595 sales@coilcraft-europe.com
Taiwan +886-2-2264 3646 sales@coilcraft.com.tw
China +86-21-6218 8074 sales@coilcraft.com.cn
Singapore + 65-6484 8412 sales@coilcraft.com.sg

Document 1134 Revised 09/16/14

© Coilcraft Inc. 2020
This product may not be used in medical or high risk applications without prior Coilcraft approval Specification subject to change without notice Please check web site for latest information