


SMT Power Magnetics For ON Semiconductor NCP1216A Controller



Coilcraft's C0972-AL transformer and B0754-AL inductor were developed specifically for the ON Semiconductor NCP1216A PWM Current-Mode Controller.

They are specified in application note AND8161/D along with Coilcraft's DS3316P-103 and DS3316P-102 shielded inductors. Refer to the separate data sheet for additional information about the DS3316 Series of inductors

The C0972-AL features very low DCR, excellent leakage inductance and 1500 Vrms isolation from the primary and auxiliary windings to the secondary.

The B0754-AL is the output inductor and features four separate windings connected in parallel to minimize power losses and to limit temperature rise.

To request free evaluation samples, contact Coilcraft or visit **www.coilcraft.com**.

C0972-AL Transformer

Part number	Output power (W)	Input voltage range (V)	Output voltage (V)	Output current (A rms)	Primary inductance ¹ min (mH)	Leakage inductance ² max (µH)	DCR max (Ohms)	Turn: pri:sec	s ratio pri:reset
C0972-AL	60	36 – 75	12	5.0	0.817	1.50	0.056 (pri) 0.031 (sec) 0.480 (aux)	1:0.91	1:1

2. Inductance measured between pins 2 and 4 at 10 kHz, 0.1 V, 0 Adc.

3. Leakage inductance measured between pins 2 and 4 at 100 kHz, 0.1 V, 0 Adc with all other pins shorted.

4. Operating temperature range: -40° C to $+85^{\circ}$ C.

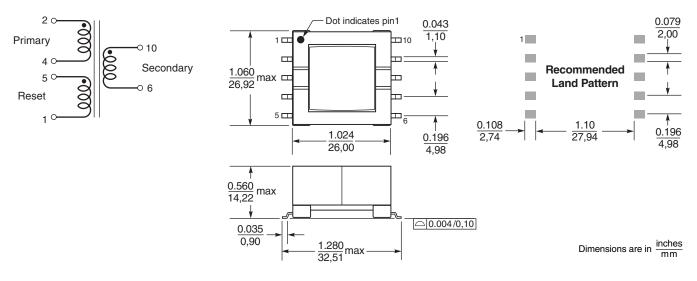
5. Electrical specifications at 25°C.

Refer to Doc 362 "Soldering Surface Mount Components" before soldering.

 Weight:
 28.2 g

 Terminations:
 Tin-silver (96.5/3.5) over tin over nickel over phos bronze







US +1-847-639-6400 sales@coilcraft.com UK +44-1236-730595 sales@coilcraft-europe.com Taiwan +886-2-2264 3646 sales@coilcraft.com.tw China +86-21-6218 8074 sales@coilcraft.com.cn Singapore + 65-6484 8412 sales@coilcraft.com.sg

Document 418-1 Revised 12/12/16

© Coilcraft Inc. 2016

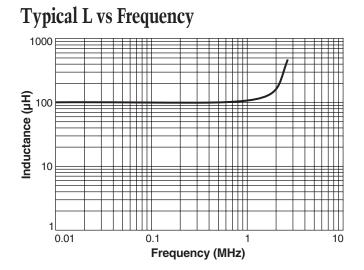
This product may not be used in medical or high risk applications without prior Coilcraft approval Specification subject to change without notice Please check web site for latest information

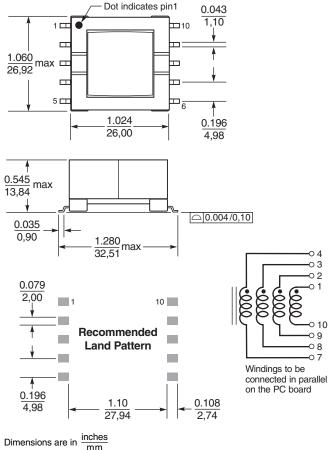
SMT Power Magnetics for ON Semiconductor NCP1216A

B0754-AL Inductor										
Inductance ¹ Part at 0 A number ±10% (µH)		DCR max ² (Ohms)	Isat ³ (A)	Irms ⁴ (A)						
B0754-AL	100	0.282	8.0	4.8						

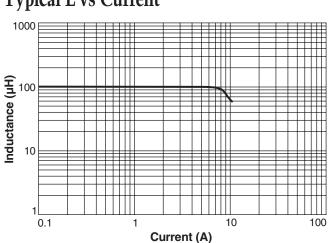
- 1. Inductance measured at 10.0 kHz, 0.1 Vrms.
- 2. DCR is per winding.
- 3. Current at which inductance drops 10% (typ) from its value without current.
- 4. Average current for a 40°C temperature rise above 25°C ambient.
- 5. Operating temperature range -40°C to +85°C.
- 6. Electrical specifications at 25°C.

Refer to Doc 362 "Soldering Surface Mount Components" before soldering.





Weight: 27.4 g Tin-silver (96.5/3.5) over tin over nickel over phos bronze Terminations: Packaging: 24 per tray

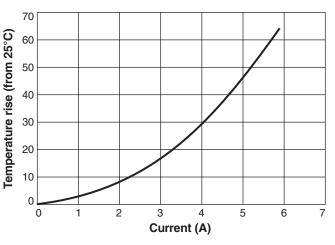


Typical L vs Current



US +1-847-639-6400 sales@coilcraft.com UK +44-1236-730595 sales@coilcraft-europe.com Taiwan +886-2-2264 3646 sales@coilcraft.com.tw China +86-21-6218 8074 sales@coilcraft.com.cn Singapore + 65-6484 8412 sales@coilcraft.com.sg

Temperature Rise vs Current



Document 418-1 Revised 12/12/16

© Coilcraft Inc. 2016

This product may not be used in medical or high risk applications without prior Coilcraft approval Specification subject to change without notice Please check web site for latest information